
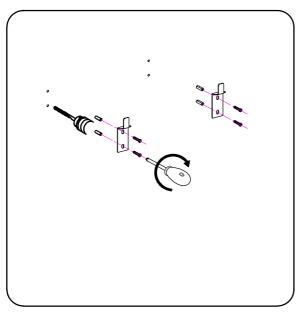
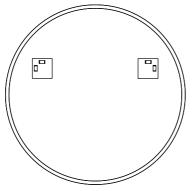
INSTRALLATION GUIDE FOR MIRROR RS90




STEP 1: PLACEMENT Select the desired position of the mirror. Level and mark the location.



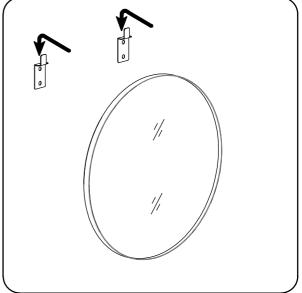
STEP 3: INSTALL SCREWS Affix using hardware screws into the studs.







STEP 2: SUPPORT LOCATION Measure the hole center of the mounting bracket and mark the drilling locations ensure marking are leveled.



STEP 4: PLACEMENT Hang the mirror on the bracket.